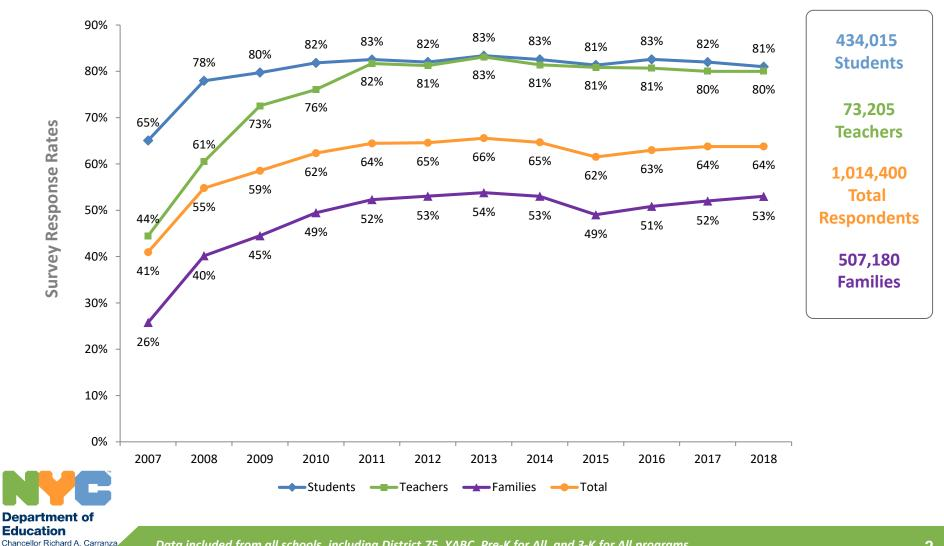
NYC School Survey Citywide Results



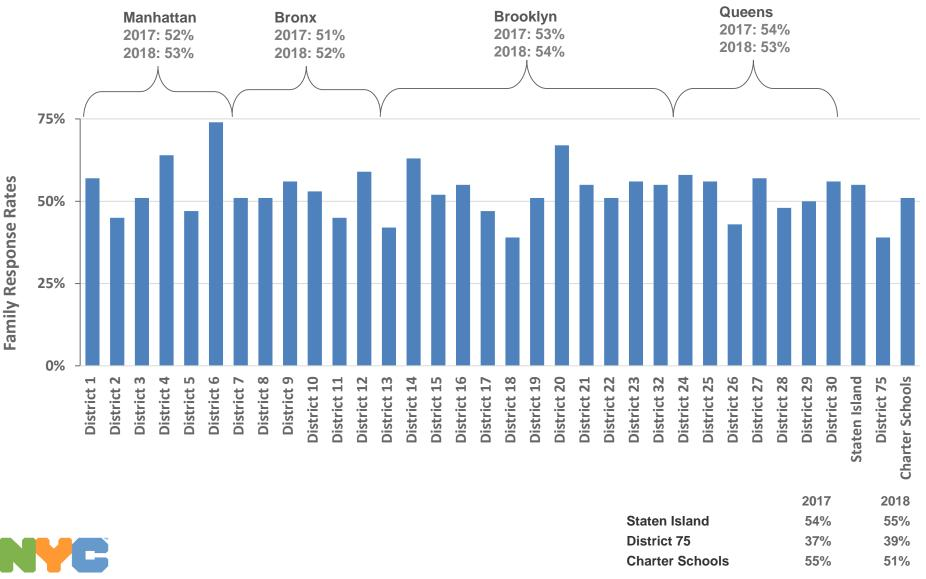
August 2018

Over one million respondents participated in the 2018 NYC School Survey



Data included from all schools, including District 75, YABC, Pre-K for All, and 3-K for All programs

Family survey participation increased citywide

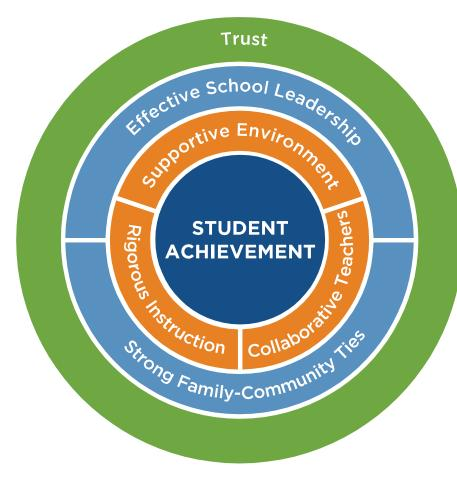


Department of Education Chancellor Richard A. Carranza

Data included from all schools, including District 75 and YABC programs. Charter schools are not included in borough response rates.

The survey is aligned to solicit feedback across the six elements of the Framework for Great Schools

•





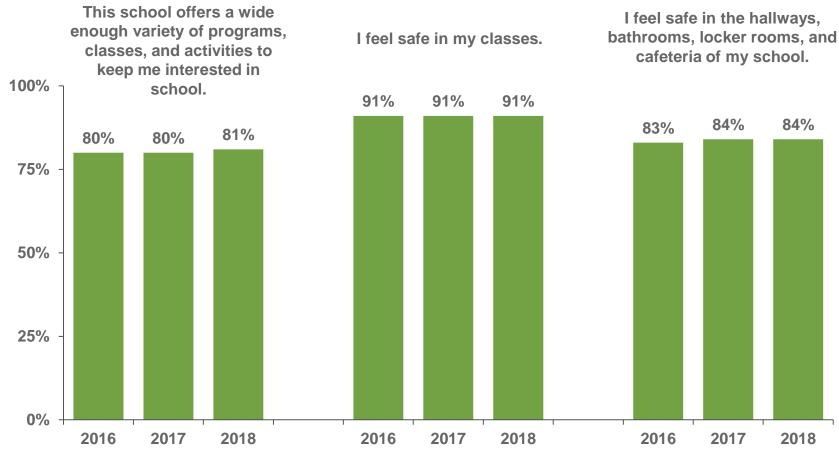
- Based on robust research, the six
 elements of the Framework for Great
 Schools identify the areas that must
 improve to increase student
 achievement.
- By focusing attention and resources on what it takes for schools to function well, the Framework identifies the underlying strengths and weaknesses of a school and shows community members concrete ways to improve student achievement.
- The survey is aligned to the Framework for Great Schools. This year, the survey was further refined to ensure it is soliciting actionable feedback on each school's capacity as defined by the elements.

Examples of Framework aligned survey questions

Element	Survey Item
Rigorous Instruction	> I learn a lot from feedback on my work. (S)
Supportive Environment	My teachers support me when I am upset. (S)
Collaborative Teachers	 The principal/school leader, teachers, and staff collaborate to make this school run effectively. (T)
Effective School Leadership	 The principal/school leader at this school sets high standards for student learning. (T)
Strong Family- Community Ties	> Teachers work closely with me to meet my child's needs. (F)
Trust	 Staff at this school work hard to build trusting relationships with families like me. (F)
(T) = teachers, (F) = families, (S) = students	

Department of Education

Students expressed high levels of satisfaction in key areas



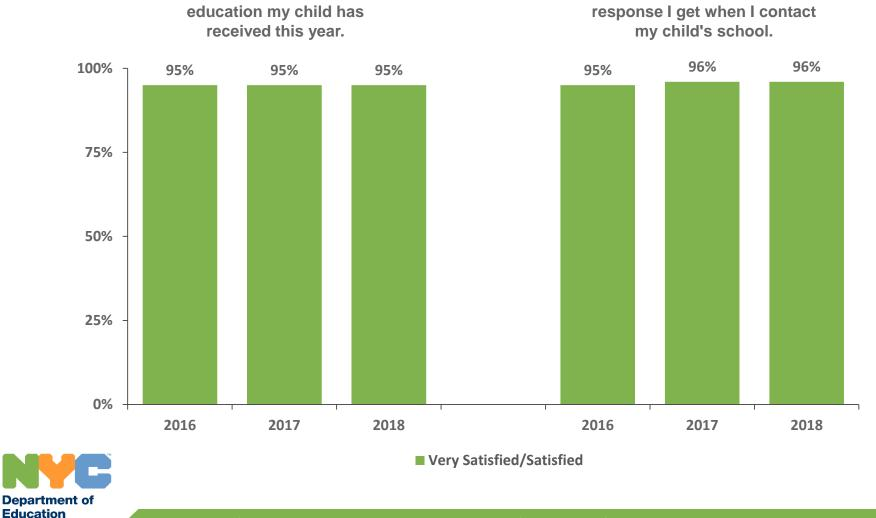
Strongly Agree/Agree

Department of Education Chancellor Richard A. Carranza

Families continue to indicate high levels of satisfaction with schools

I am satisfied with the

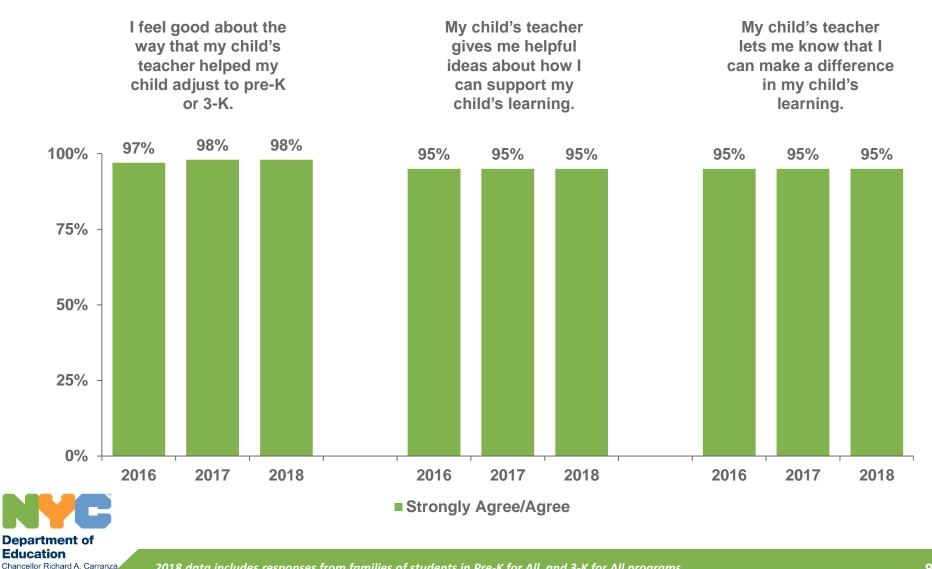
Chancellor Richard A. Carranza



I am satisfied with the

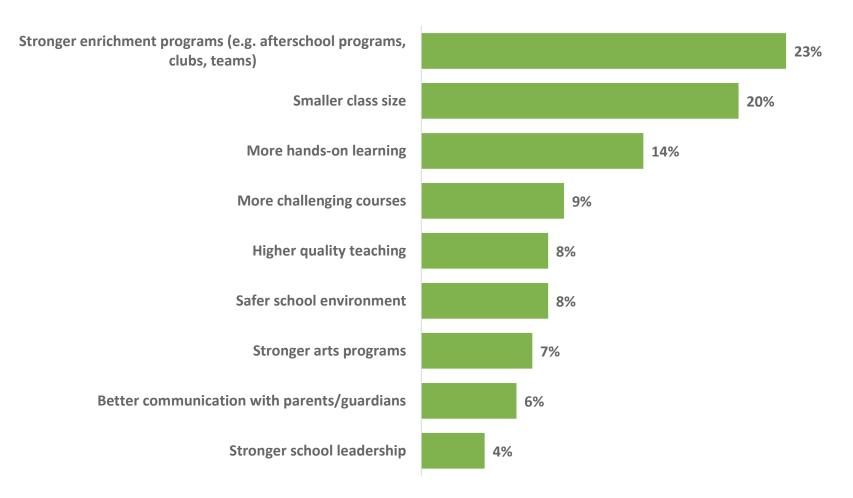
Data included from all schools, including District 75, YABC , Pre-K for All, and 3-K for All programs.

Families of students in Pre-K for All/3-K for All report that they continue to feel supported by their programs



2018 data includes responses from families of students in Pre-K for All and 3-K for All programs.

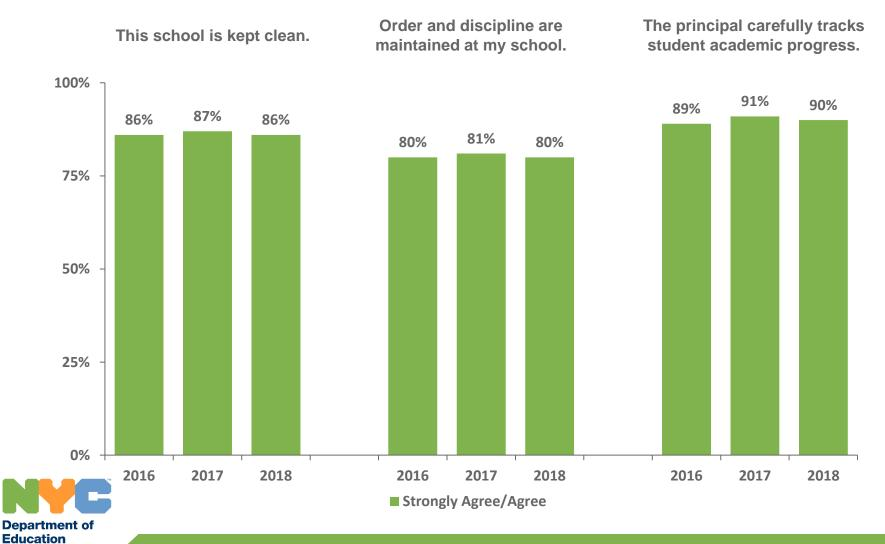
Top family request for school improvements





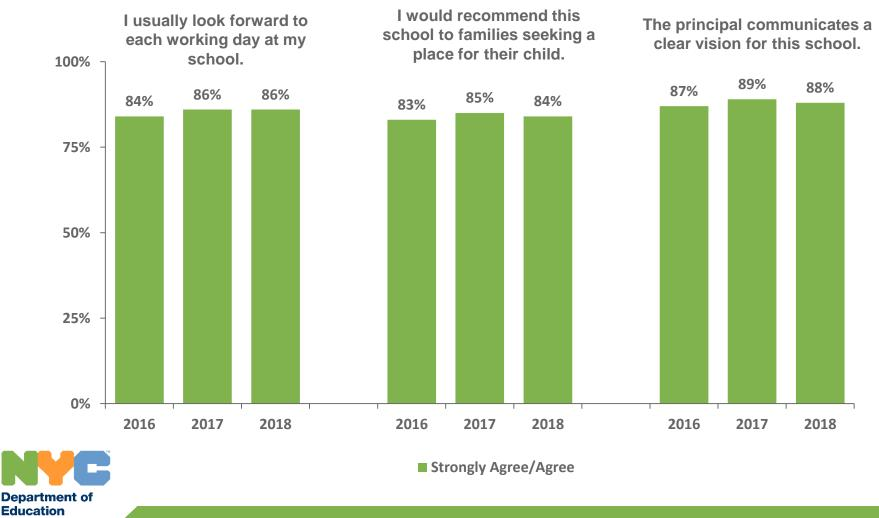
Data included from all schools, including District 75, YABC, Pre-K for All, and 3-K for All programs.

Teachers report high levels of satisfaction with the learning environment in their schools



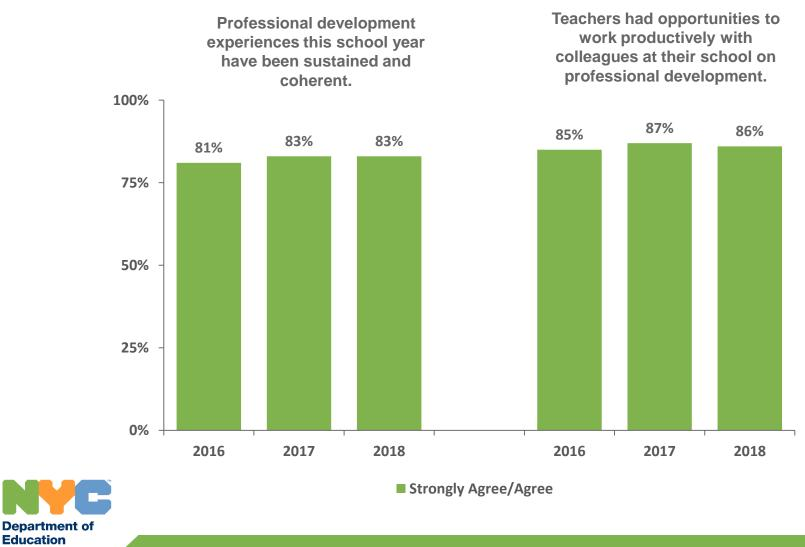
Data included from all schools, including District 75, YABC , Pre-K for All, and 3-K for All programs.

A high number of teachers report looking forward to each working day at their schools and would recommend their school to families



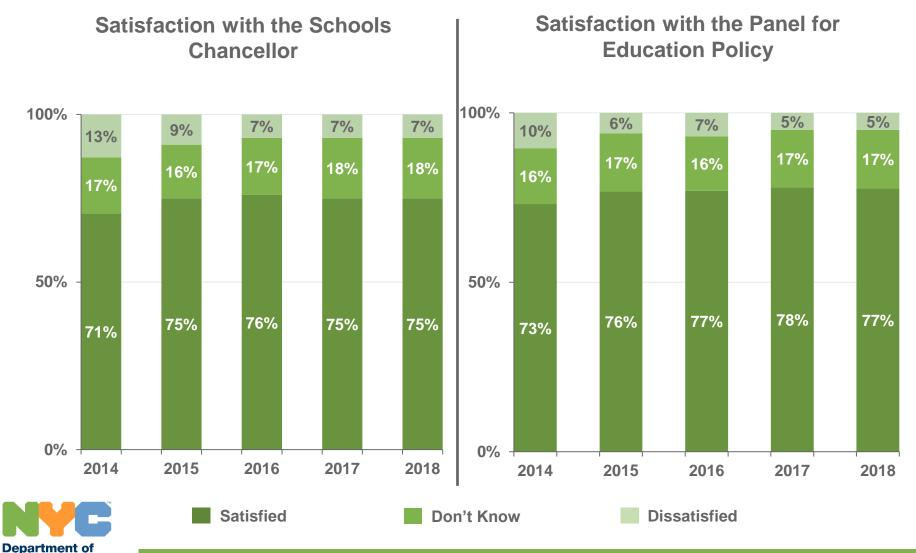
Data included from all schools, including District 75, YABC , Pre-K for All, and 3-K for All programs.

Teachers are satisfied with the quality of their professional development experiences



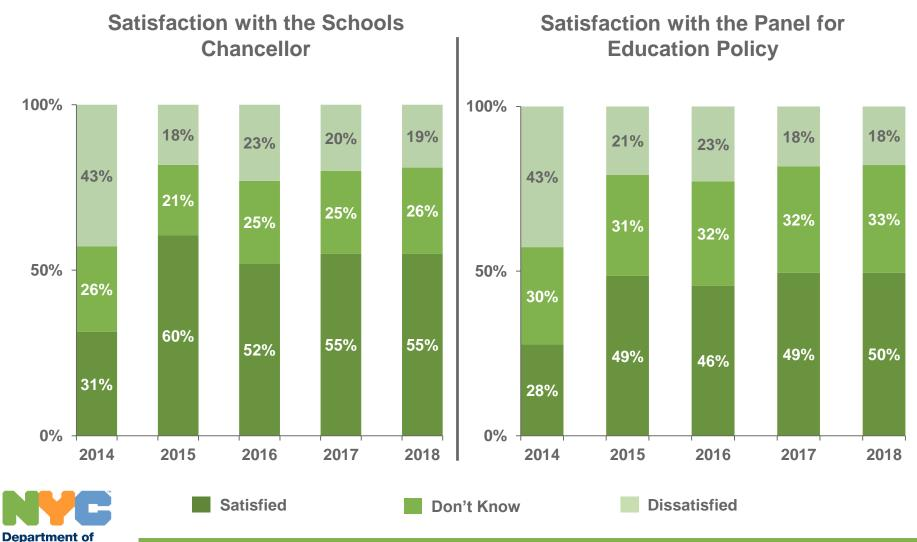
Education

Families continue to be satisfied with the Schools Chancellor and the Panel for Education Policy



Education Chancellor Richard A. Carranza Data included from all schools, including District 75, YABC, Pre-K for All, and 3-K for All programs. 2014, 2015, and 2016 data does not include District 75 schools. Data may not add up to 100% due to rounding. The NYC School Survey was administered from February 12 – April 20, 13 largely during the previous Chancellor's tenure.

Teacher satisfaction with the Schools Chancellor and the Panel for Education Policy remained high this year



Education Chancellor Richard A. Carranza Data included from all schools, including District 75, YABC, Pre-K for All, and 3-K for All programs. 2014, 2015, and 2016 data does not include District 75 schools. Data may not add up to 100% due to rounding. The NYC School Survey was administered from February 12 – April 20, 14 largely during the previous Chancellor's tenure.

For more information visit

nycschoolsurvey.org.

Contact the Survey Team with questions at

surveys@schools.nyc.gov.

